
## Grade 2 Theory Test Paper (ABRSM)

At the end of the How to Blitz! ABRSM Theory Grade 2 workbook (2018 edition), there is a test paper which has been completed with MANY wrong answers. The following test paper is the same as the workbook example. Once you've marked the version in the workbook, do this test paper yourself and see if you can get 100%!

## **Theory Paper Grade 2**

Time allowed: 1.5 hours



1 Add the missing bar-lines to these two melodies.

The first bar-line is given in each.








2 Add a time signature to these five examples.





**3** a) Name the degree of the scale (e.g. 2nd, 3rd) of each of the notes marked \*, as shown in the first answer. The key is A major.





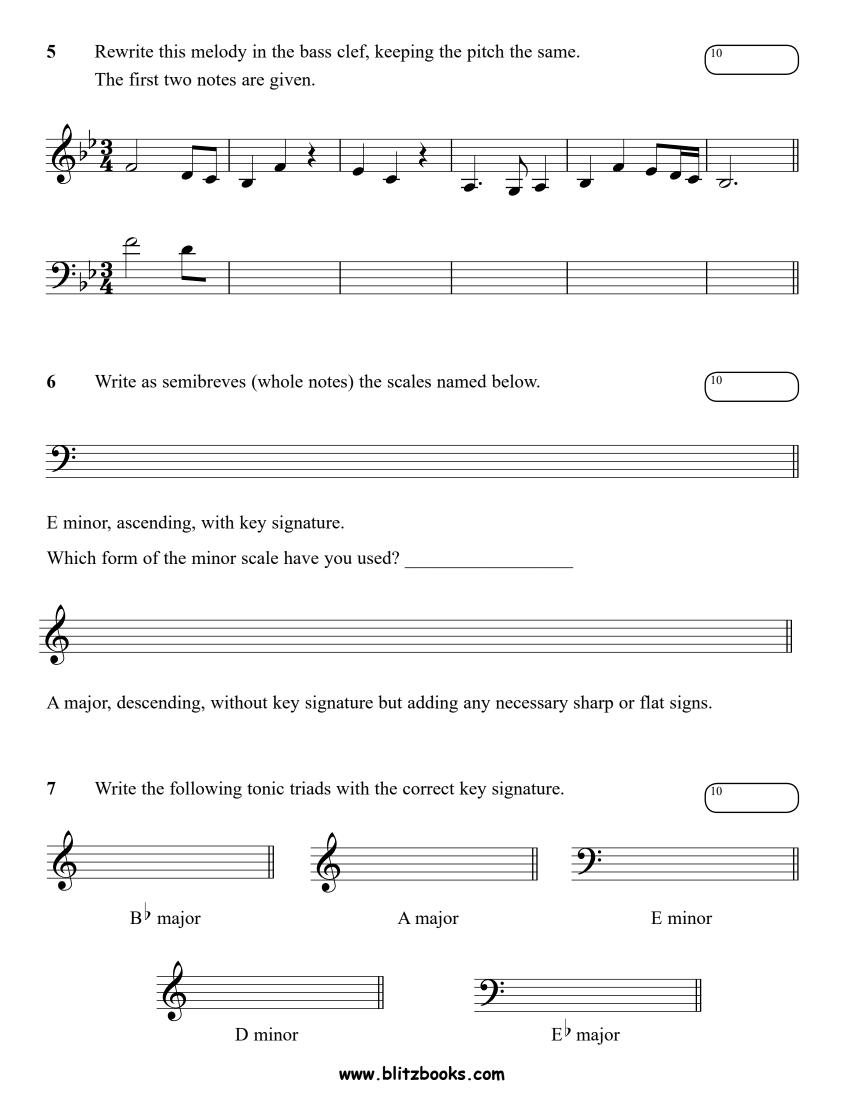
- c) Draw a circle around two notes next to each other that are a 3rd apart.

4 Add the correct rest/s at each place marked \* to complete the bar.









sostenuto means:		meno mosso means:	presto means:	
play with slight pressure		with movement	very fast	
sustained	$\checkmark$	becoming broader	expressively	
strong accent		less speed, slower	playful, merry	
very slow, solemn		more speed, faster	not too much	
maangi		afaurau da maana	3	
means:		sforzando means:	• • means	•
heavily accented		lively, spirited	three quavers, slurred	
hold for full time value		strong accent, forced	three quavers in the	
marcato		sustained	time of two crotchets	
extremely short		short, detached	three crotchets in the time of two crotchets	


three quavers in the time of two quavers

Tick one box for each term/sign, as shown in the first answer.

8

and detached

9 Look at this melody by Clementi and then answer the questions below.



Write your answer to question c) on the stave below.

			_
a)	Give the	meaning	of:
a j	Orve me	meaning	OI.

- (i) Vivace .....
- (ii) ^ (e.g. bars 1 and 2) .....
- (iii) > (e.g. bars 5 and 6) .....
- (iv) The '4' in  $\frac{3}{4}$  .....
- (v) The flat sign at the beginning .....
- b) (i) Which bars (give numbers) contain notes NOT belonging to F major?.....
  - (ii) How should the quavers in bar 3 be played? .....
  - (iii) Which bars (give numbers) contain the same rhythm? .....
  - (iv) True or False: the entire melody is to be played at the same volume. .....
  - (v) Find and circle three consecutive notes that make up the tonic triad.
- c) Copy out the first four bars of the melody, exactly as it is written above.

  Don't forget the clef, key signature and all other details. Write the music on the blank stave above question (a). Marks will be given for neatness and accuracy.